

- 1-855-276-(KPPA) 5772 or 780-702-7577
- □ info@kpperformance.com
- 9850 W 190th St, Suite F, Mokena, IL 60448

Dual-sector antenna KPPA-3S3S-65SA

3 GHz band, ±45° slant polarisation

The new generation of dual-antennas from KP combine two complete radiating systems within a single rugged radome. This arrangement allows complete coverage while reducing tower rental and installation costs.

Features:

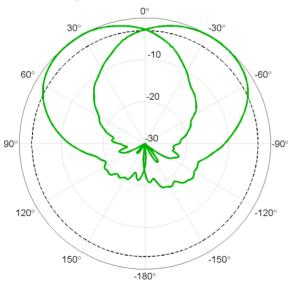
- Two 60° sector antennas in a single radome, mounted 60° apart
- High gain of 16.5 dBi per port, four ports
- Clean patterns for frequency re-use on the same tower
- Supplied with KP's over-designed universal adjustable bracket, in hot-dip galvanised steel, with wide U-bolts for mounting on poles or tower legs up to 4".
- Mounting space for two ePMP radios on back

Advantages:

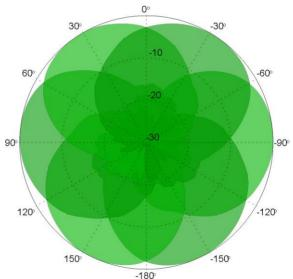
- Reduced inches on tower, only 27" tall
- Single mounting point means half the tower rental
- Lower wind resistance than two equivalent sectors
- Faster installation
- Greater coverage than a single sector

Overview pattern diagrams:

A single KPPA-3S3S-65SA has two dual-pol ports, each with a radiation pattern offset from the centre.



Three KPPA-3S3S-65SA mounted around a tower give complete coverage, at full sector gain.



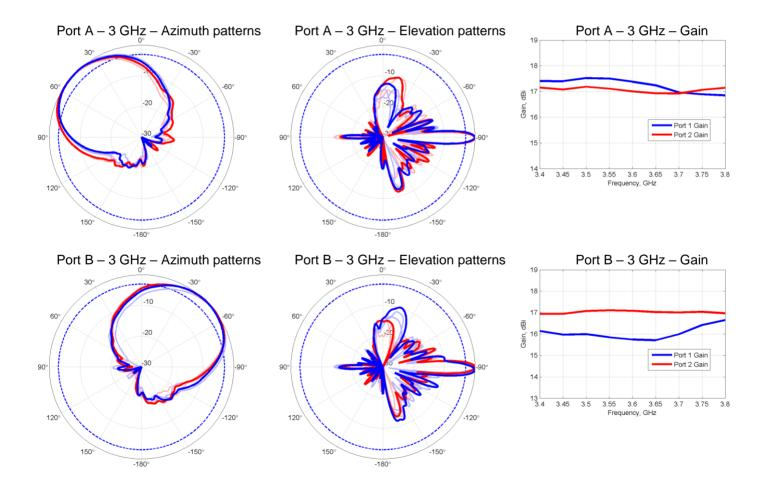
Also available:

- 2 GHz and 5 GHz single-band dual sectors in a single radome
- 2/3, 2/5. 3/5 GHz dual-band sectors in a single radome
- 2, 3 and 5 GHz single-band quad-pol sector antennas

KPPA-3S3S-65SA Detailed specifications

Electrical	Port A	Port B
Frequency range	3300-3800 MHz	
Polarization	±45° slant	
Gain	16.5 dBi	
Gain at cross-over	13.5 dBi	
Azimuth 3dB beamwidth	60 ° per port, 120 ° total	
Elevation 3dB beamwidth	6.9 °	
Electrical Downtilt	< 1 °	
VSWR, Return loss	< 2:1. > 10 dB	
F/B ratio	> 25 dB	
Cross-pol ratio	> 21 dB	
Port to port isolation	> 18 dB (same radio)> 30 dB (other radio)	
ABAB frequency re-use	-21 dB	
ABABAB frequency re-use	-18 dB	

ANTENNAS		
	∧IIV≡ <i>telecom</i>	
ABCABC frequency re-use	-24 dB	
Input power	50 W max per port	
Connector Type	Type N Female x 4	
Mechanical		
Dimensions	26.5" x 8.5" x 4.5"	
Weight	8.5 lb	
Mounting method	Carriage bolts	
Mounting pole dia	1¼" – 3 ½"	
Surface Finish	Matt powder coat	
Environmental		
Temperature range	-40° to +60° C / +140° F	
Wind speed	160 km/h / 100 mph	
UV protection	UV resistant UPVC	
Ingress protection	IP55 rain resistant	



ANTENNAS ENGINEERED & MANUFACTURED TO EXCEED INDUSTRY STANDARDS

© 2024 Alive Telecom, Inc. All Rights Reserved. *All specifications are subject to change without notice. See www.kpperformance.com for more details. Revised March 27, 2024.