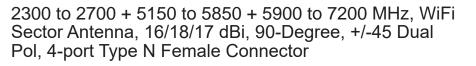


0



KP-26SX4-90

Features

- Very High Gain 17 dBi to 20 dBi Directional Antenna with 2X2 MIMO peak performance
- Tri Band frequency coverage for 2.3 GHz to 2.7 GHz, 5.15 GHz to 5.85 GHz and 5.9 GHz to 7.2 GHz
- 2 Type N female connector x (2.3 GHz to 2.7 GHz + 5.15 GHz to 5.85 GHz) and 2 Type N female connectors x (5.9 GHz to 7.2 GHz)

Applications

- 2X2 MIMO ready with Dual bands in one shell configuration
- Outdoor and indoor tri band Wi-Fi6 and Wi-Fi 6E 2.4/5GHz/6GHz applications supported
- Wireless LAN systems & IEEE.802.16ax applications with MU-MIMO and OFDMA

- Supports low-latency, bandwidth-hungry applications like highdefinition video and augmented reality/virtual reality applications
- 90° beamwidth with dual +/-45 slant polarization
- 100 W max input power per port
- Easy Install mounting bracket provided
- Weatherproof ABS UV Resistance PVC radome
- WiFi 6 and WiFi 6E enables higher datarates upto 35% with enhanced efficiency and speed
- Increased Bandwidth enhances spectral efficieny and supports faster radio applications
- Smart cities expansion for coverage and IOT / IIOT
- Point-to-point (PtP) or point-to-multipoint (PtMP) applications

Description

The KP Performance KP-26SX4-90 WiFi sector antenna is designed for extensive cellular communication. This antenna has a wide band frequency range from 2300-2700/5150-5850/5900-7200 MHz with a minimum front-to-back ratio of 25. It comes with a Type-N female connector with maximum input power of up to 100 watts. This sector antenna has a high gain of 16/18/17 dBi, which makes it suitable for commercial use, large enterprises, and the telecommunication industry.

This KP-26SX4-90 multi band antenna includes universal radio brackets, which simplifies installation. The WiFi 6e antenna with 25 dB port-to-port isolation can be used for indoor (stadiums, large arenas) and outdoor applications. It has dual slant +/-45 polarizations to improve equality in received signal levels. This unlicensed WiFi 6 frequency band antenna with 16/18/17 dBi gain is DC grounded and comes with a 3-degree electrical down tilt.

This 2300-2700/5150-5850/5900-7200 MHz, +/-45 dual-polarized antenna comes with 4-ports. It has a 90-degree horizontal and 7/ 5 / 5-degree vertical HPBW. The sector antenna with 16/18/17 dBi gain is offered with an Omni directional radiation pattern and has a PVC radome. This multi-band antenna can operate in temperatures ranging from -40 to 60 °C.

KP Performance has the largest in-stock selection of Omni directional, WiFi 6e sector antennas with the same-day shipment. Make your online purchase right now to take advantage of our same-day shipping. For further information on similar products, our expert technical support and knowledgeable sales team can help you get the perfect 2300-2700/5150-5850/5900-7200 MHz, multi-band antenna for your requirements.

Configuration

Design Band Type Radiation Pattern Polarization Connector Type Interface 2 Interface 3 Interface 4 Sector Multi Omni Directional 45 Deg. Slant N Female N Female N Female N Female

Click the following link (or enter part number in "SEARCH" on website) to obtain additional part information including price, inventory and certifications: 2300 to 2700 + 5150 to 5850 + 5900 to 7200 MHz, WiFi Sector Antenna, 16/18/17 dBi, 90-Degree, +/-45 Dual Pol, 4-port Type N Female Connector KP-



Ohms

dB

Degrees

dB

Watts

2300 to 2700 + 5150 to 5850 + 5900 to 7200 MHz, WiFi Sector Antenna, 16/18/17 dBi, 90-Degree, +/-45 Dual Pol, 4-port Type N Female Connector

KP-26SX4-90

Number of Ports Lightning Protection	4 DC Grounded	
Electrical Specifications		

DescriptionMinimumTypicalMaximumInput VSWR2:1Impedance50Front to Back Ratio25Electrical Downtilt3Port to Port Isolation25Input Power100

Specifications by Band

Description	Band 1	Band 2	Band 3	Band 4	Band 5	Units
Range	2.3 to 2.7	5.15 to 5.85	5.9 to 7.2			GHz
Gain	16	18	17			dBi
Horizontal HPBW	90	90	90			Degrees
Vertical HPBW	7	5	5			Degrees
Port to Port Isolation	25	25	25			dB
Front to Back Ratio	25	25	25			dB

Mechanical Specifications

PVC
35.43 in [899.92 mm]
11.02 in [279.91 mm]
3.14 in [79.76 mm]
1.181 to 2.362 in [30.00 to 59.99 mm]
12.12 lbs [5.5 kg]

Environmental Specifications

Temperature Operating Range Wind Survivability Wind Loading

-40 to +60 deg C 134 MPH [215.65 KPH]

Click the following link (or enter part number in "SEARCH" on website) to obtain additional part information including price, inventory and certifications: 2300 to 2700 + 5150 to 5850 + 5900 to 7200 MHz, WiFi Sector Antenna, 16/18/17 dBi, 90-Degree, +/-45 Dual Pol, 4-port Type N Female Connector KP-



2300 to 2700 + 5150 to 5850 + 5900 to 7200 MHz, WiFi Sector Antenna, 16/18/17 dBi, 90-Degree, +/-45 Dual Pol, 4-port Type N Female Connector

KP-26SX4-90

Plotted and Other Data Notes:

Click the following link (or enter part number in "SEARCH" on website) to obtain additional part information including price, inventory and certifications: 2300 to 2700 + 5150 to 5850 + 5900 to 7200 MHz, WiFi Sector Antenna, 16/18/17 dBi, 90-Degree, +/-45 Dual Pol, 4-port Type N Female Connector KP-



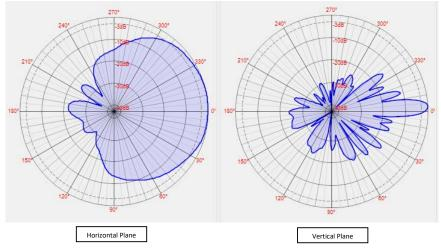
2300 to 2700 + 5150 to 5850 + 5900 to 7200 MHz, WiFi Sector Antenna, 16/18/17 dBi, 90-Degree, +/-45 Dual Pol, 4-port Type N Female Connector

KP-26SX4-90

Typical Radiation Pattern

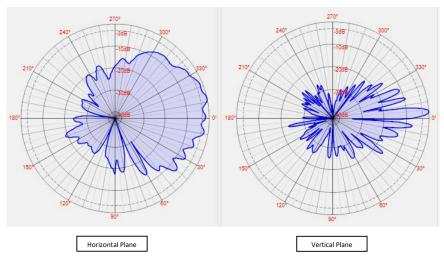
Frequency: 2300 MHz

Gain: 14.74 dBi



Frequency: 5700 MHz

Gain: 14.73 dBi



Click the following link (or enter part number in "SEARCH" on website) to obtain additional part information including price, inventory and certifications: 2300 to 2700 + 5150 to 5850 + 5900 to 7200 MHz, WiFi Sector Antenna, 16/18/17 dBi, 90-Degree, +/-45 Dual Pol, 4-port Type N Female Connector KP-

4



2300 to 2700 + 5150 to 5850 + 5900 to 7200 MHz, WiFi Sector Antenna, 16/18/17 dBi, 90-Degree, +/-45 Dual Pol, 4-port Type N Female Connector

KP-26SX4-90

Appendix

Electrical Downtilt: Angle in the antenna's elevation pattern in which the maximum gain occurs.

Gain: Antenna's average gain.

Front to Back Ratio @ 180°±30°: Average difference between the antenna's maximum gain and the maximum gain in the antenna's back lobe over ±30° angles.

Cross-polarization Ratio (dB): Typical difference between the co-polarization and cross-polarization gain across the sector's 3 dB Beam Width.

Dedicated to serving the needs of the Wireless Internet Service Provider (WISP) market, KP Performance Antennas offers purpose built products that reliably perform in the field. KP Performance Antennas product line consists of Yagi, Grid, Omni, Dish and other style antennas that operate in the 900 MHz, 2.4 GHz, 3 GHz, and 5 GHz frequencies.

Click the following link (or enter part number in "SEARCH" on website) to obtain additional part information including price, inventory and certifications: 2300 to 2700 + 5150 to 5850 + 5900 to 7200 MHz, WiFi Sector Antenna, 16/18/17 dBi, 90-Degree, +/-45 Dual Pol, 4-port Type N Female Connector KP-26SX4-90

URL:

The information contained within this document is accurate to the best of our knowledge and representative of the part described herein. It may be necessary to make modifications to the part and/or the documentation of the part in order to impliment improvements. KP Performance reserves the right to make such changes as required. Unless otherwise stated, all specifications are nominal. KP Performance does not make any representation or warranty regarding the

suitability of the part described herein for any particular purpose, and KP Performance does not assume liability arising out of the use of any part or document.

2300 to 2700 + 5150 to 5850 + 5900 to 7200 MHz, WiFi Sector Antenna, 16/18/17 dBi, 90-Degree, +/-45 Dual Pol, 4-port Type N Female Connector

KP-26SX4-90 CAD Drawing

