



KP-23SX4-40



Features

- 1710 to 2700 MHz and 3300 to 3600 MHz, 14 dBi gain
- · 33 deg. beamwidth sector antenna
- 4 x N-type female connector
- · Weather proof UV resistant PVC radome

Applications

- · Point to point data links (PtP)
- · Point to multi-point data links (PtMP)
- · 2x2, 4x4 MIMO capability
- · WLAN, Wi-Fi 2.4 GHz, Wireless networks
- · DAS, CBRS and 3 GHz WISP

- Dual slant polarization (+/- 45 deg.)
- VSWR < 2:1
- · 100 W max input power per port
- · Smart cities expansion for coverage and IOT / IIOT
- 5G bands n1, n2, n3, n7, n25, n30, n34, n39, n40, n41, n65, n66, n78, n80, n84, n86, n95, n97, n98, n101
- 4G LTE bands B1, B2, B3, B4, B7, B25,B30, B33, B34, B37, B38, B39,B40, B41, B42, B65, B66, B69, B70

Description

The KP performance KP-23SX4-40 is a 1.71 GHz to 2.7 GHz, 3.3 GHz to 3.6 GHz WISP panel antenna that is used for WLAN, PtP, PtMP, 2x2 and 4x4 MIMO capability, 2.4 GHz Wi-Fi, wireless networks, DAS, CBRS, 3 GHz WISP and smart cities expansion for coverage. This flat panel antenna features a pole mount, +/- 45 dual polarization and is rugged and weatherproof. The wireless internet service provider antenna has a 33-degree beam width and a gain of 13 and 14 dBi.

The panel antenna from KP Performance is also used as a client-side antenna, instead of a reflector dish due to its high gain and moderate beam width for its relatively small size. This 4-port WISP antenna includes a 4 N-type female connectors, which make 2 x 2 and 4 x 4 MIMO configurations possible for high speeds or multiple technology deployments. The gain of the KP-23SX4-40 dual-band antenna is 13 dBi for the frequency range of 1.71 GHz to 2.7 GHz and 14 dBi for the frequency range of 3.3 GHz to 3.6 GHz.

The 4-port flat panel antenna comes equipped with die-cast aluminum brackets that afford +/- 45 dual degree polarization and stainless steel hardware that assures a long service life. KP Performance antennas are often used for cellular or mobile base stations or wireless networking due to their size and directional properties. This KP-23SX4-40 WISP panel antenna is ideal for IOT, IIOT and various 5G and 4G LTE bands.

The KP performance has the largest in-stock collection of 4-port WISP panel antennas for your critical equipment and power sources. Quickly make your online purchase right now to take advantage of our same-day shipping. For further information on similar products, our expert technical support and knowledgeable sales team can help you get the 1.71 GHz to 2.7 GHz, 3.3 GHz to 3.6 GHz WISP panel antenna as per your requirements.

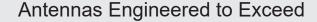
Configuration

Design
Band Type
Radiation Pattern
Polarization
Connector Type
Number of Ports
Lightning Protection

Panel Multi Directional 45 Deg. Slant N Female 4 DC Grounded

Electrical Specifications

Description Minimum Typical Maximum Units





KP-23SX4-40



Frequency Range	1,710		3,600	MHz
Impedance		50		Ohms
Input Power			100	Watts

Specifications by Band

Description	Band 1	Band 2	Band 3	Band 4	Band 5	Units
Range	1.71 to 2.7	3.3 to 3.6				GHz
Gain	13	14				dBi
Horizontal HPBW	33	34				Degrees
Vertical HPBW	34	34				Degrees
Port to Port Isolation	27	33				dB
Front to Back Ratio	27	28				dB
VSWR Max	2:1	1.7:1				

Mechanical Specifications

Radome Material

Size

Length Width Height

Mounting Mast Diameter

Weight

PVC

11.02 in [279.91 mm] 3.15 in [80.01 mm] 11.02 in [279.91 mm]

1.1811 to 2.3622 in [30.00 to 60.00 mm]

7.55 lbs [3.42 kg]

Environmental Specifications

Temperature

Operating Range Wind Survivability

Wind Loading

-40 to +60 deg C

134.216 MPH [216 KPH]

Plotted and Other Data

Notes:



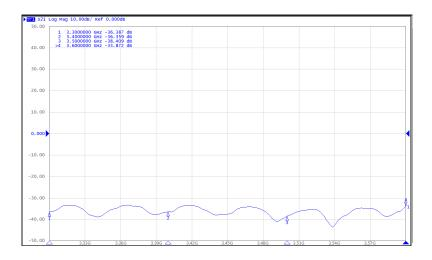
KP-23SX4-40



Typical Radiation Pattern

Isolation:

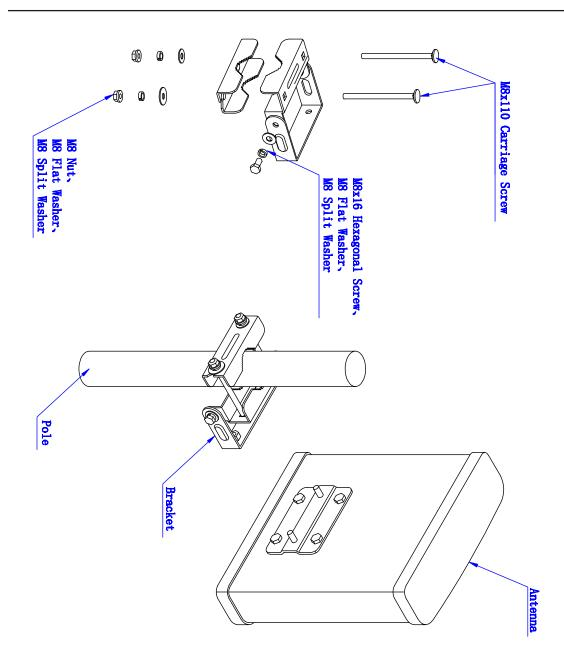






KP-23SX4-40



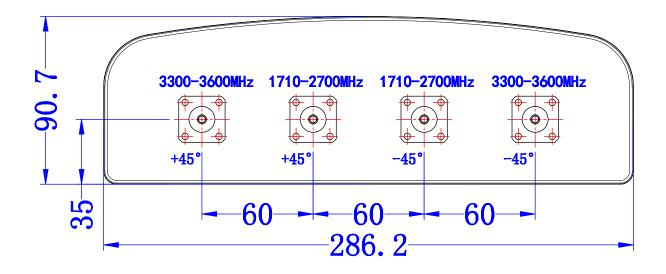




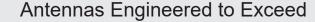
KP-23SX4-40



KP-23SX4-40



Unit:mm





KP-23SX4-40



Appendix

Electrical Downtilt: Angle in the antenna's elevation pattern in which the maximum gain occurs.

Gain: Antenna's average gain.

Front to Back Ratio @ 180°±30°: Average difference between the antenna's maximum gain and the maximum gain in the antenna's back lobe over ±30° angles.

Cross-polarization Ratio (dB): Typical difference between the co-polarization and cross-polarization gain across the sector's 3 dB Beam Width.

Dedicated to serving the needs of the Wireless Internet Service Provider (WISP) market, KP Performance Antennas offers purpose built products that reliably perform in the field. KP Performance Antennas product line consists of Yagi, Grid, Omni, Dish and other style antennas that operate in the 900 MHz, 2.4 GHz, 3 GHz, and 5 GHz frequencies.

Click the following link (or enter part number in "SEARCH" on website) to obtain additional part information including price, inventory and certifications: 1.71 to 2.7 GHz, 3.3 to 3.6 GHz, 4-port WISP Panel Antenna, 13 and 14 dBi, 33-degree, 4 N-type female, +/- 45 dual Polarization KP-23SX4-40

URL: https://www.kpperformance.com/1.7-ghz-to-2.7-ghz-3.3-ghz-to-3.6-ghz-4-port-wisp-panel-antenna-12-dbi-40-degree-4-n-type-female-connector-45-dual-polarization-kp-23sx4-40-p.aspx

The information contained within this document is accurate to the best of our knowledge and representative of the part described herein. It may be necessary to make modifications to the part and/or the documentation of the part in order to impliment improvements. KP Performance reserves the right to make such changes as required. Unless otherwise stated, all specifications are nominal. KP Performance does not make any representation or warranty regarding the

suitability of the part described herein for any particular purpose, and KP Performance does not assume liability arising out of the use of any part or document.

KP-23SX4-40 CAD Drawing

